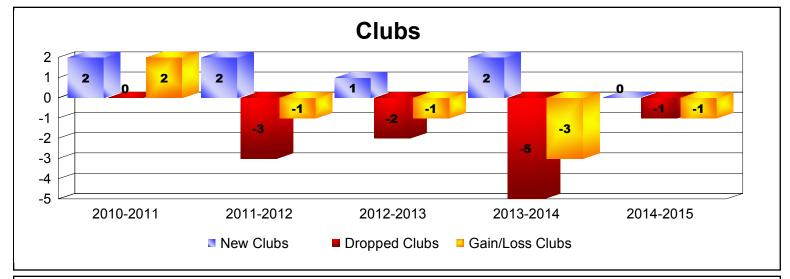
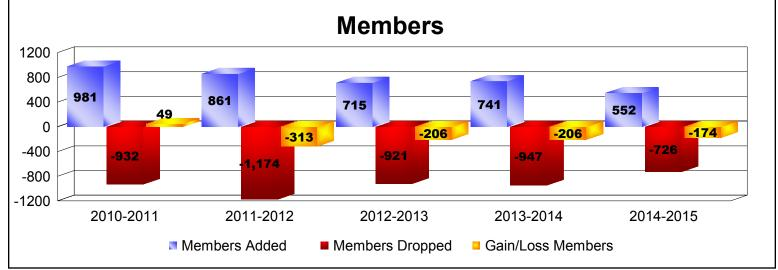
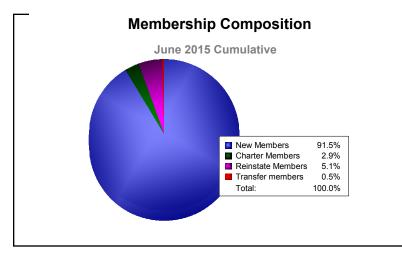
District 355 D

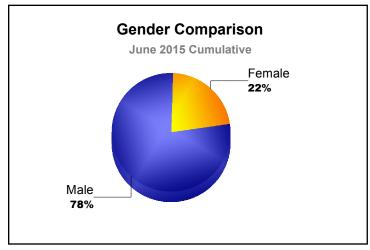
As of June 2015 Cumulative

Year	New Clubs	Dropped Clubs	Gain/ Loss Clubs	New Members	Charter Members	Reinstate Members	Transfer Members	Total Member Added	Total Members Dropped	Gain/ Loss Members
2010-2011	2	0	2	846	64	61	10	981	-932	49
2011-2012	2	-3	-1	699	75	80	7	861	-1174	-313
2012-2013	1	-2	-1	642	37	25	11	715	-921	-206
2013-2014	2	-5	-3	617	78	33	13	741	-947	-206
2014-2015	0	-1	-1	505	16	28	3	552	-726	-174
Average	1	-2	-1	662	54	45	9	770	-940	-170









MBR0065 Page 1 of 1 7/23/2015 9:10:55AM